


A NOVEL APPROACH TOWARDS EFFECTIVELY ASSESSING THE RISK OF NANOMATERIALS IN BIOMEDICAL RESEARCH

Martine Orosco, Jacques Simons, Corinne SchiltzBureau de Coordination de la Prévention des RisquesInserm, 101 rue de Tolbiac75654 Paris Cedex 13FRANCE



The French National Institute of Health and Medical Research (Inserm)

An Institute entirely dedicated to biomedical research for human health

- 2016: 72 Research Units out of around 300 involved in activities with nanomaterials
- Main applications
- Nanovectors used as diagnostic and therapeutic tools
- Toxicological studies

Nanosafe 2016

2



Characteristics

- Large range of locally produced, often not characterized materials
- Main materials: synthetic polymers and biopolymers, lipoproteins and liposomes
- Small amounts: laboratory-scale production

« As nanomaterials have therapeutic purposes, why should safety precautions be required? »

« what benefits patients cannot be harmful for researchers »



Nanosafe 2016

3



Aim of the study: Select a risk evaluation method

Easy to apply

Relevant to the specificities of academic research

Several methods could fit

- Control banding methods ANSES method: *Development of a specific Control Banding Tool for Nanomaterials, 2010*
- The decision tree according to Groso et al., Management of nanomaterials safety in research environment, Particle and Fibre Toxicology, 2010, 7:40





Application of the method to pilot research units

- **Decision tree**
 - **Firstly based on the physical state of the nanomaterials**
 - Secondly based on quantities and use
- > Approach
 - Identification of three pilot research units with different activities
 - Application of the decision tree to their process

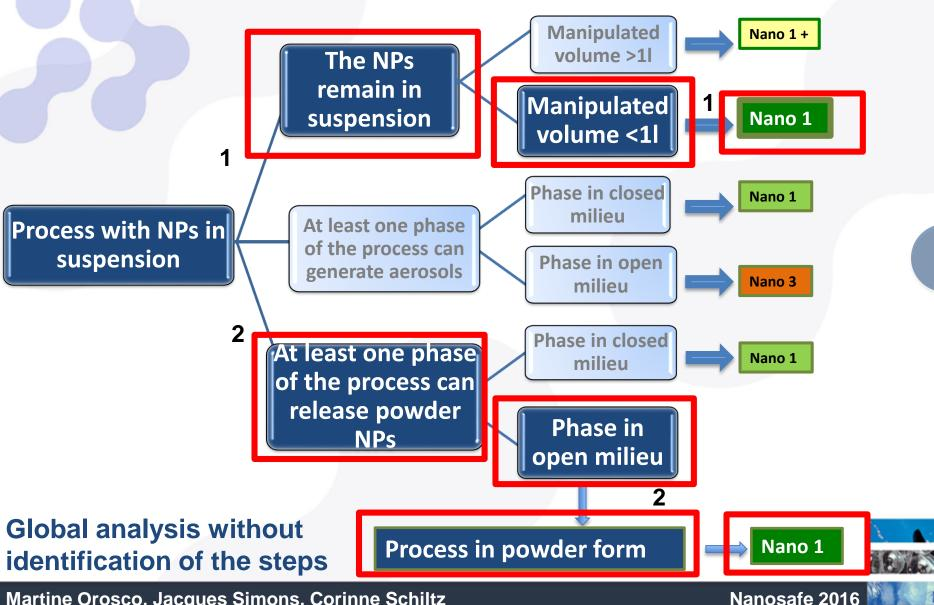


5

Martine Orosco, Jacques Simons, Corinne Schiltz

First pilot research unit 🖶 Inserm

Production of polysaccharide nanovectors



6

First pilot research unit 🖐 Inserm

Production of polysaccharide nanovectors Global analysis: conclusion

- Whereas powder form processes are known to be the most dangerous, how could we only find Nano 1?
- This method is not accurate enough



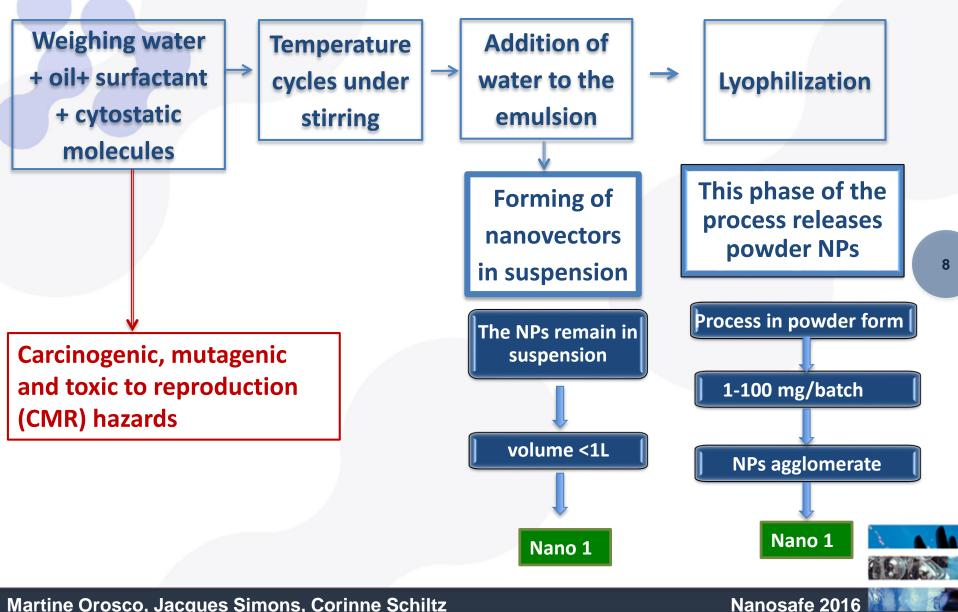
Adaptation of the method

- 1. Analyze the processes by identifying the experimental steps containing potential nano and associated risks
- 2. Attribute 1 out of 3 hazard levels TO EACH STEP of the process



Second pilot research unit Inserm

Production of lipid nanovectors for anticancer drugs



Second pilot research unit ^{Inserm} Production of lipid nanovectors for anticancer drugs: conclusion

Dividing the process into separate steps allowed to:

Locate precisely the nano hazards

Dissociate from other hazards (here for instance, chemical)

This is essential to propose adequate safety measures at the right place and at the right time of the process.

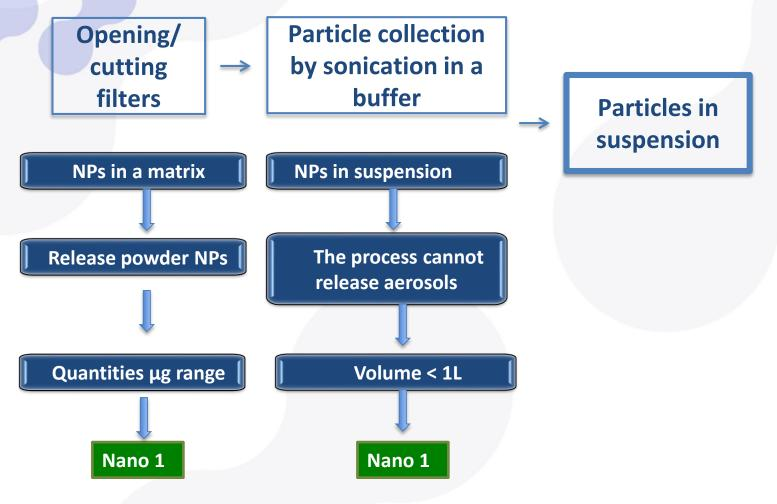


Nanosafe 2016

Third pilot research unit 🖐 Inserm

Toxicity of urban particulate matters

Obtention of particles from urban pollution

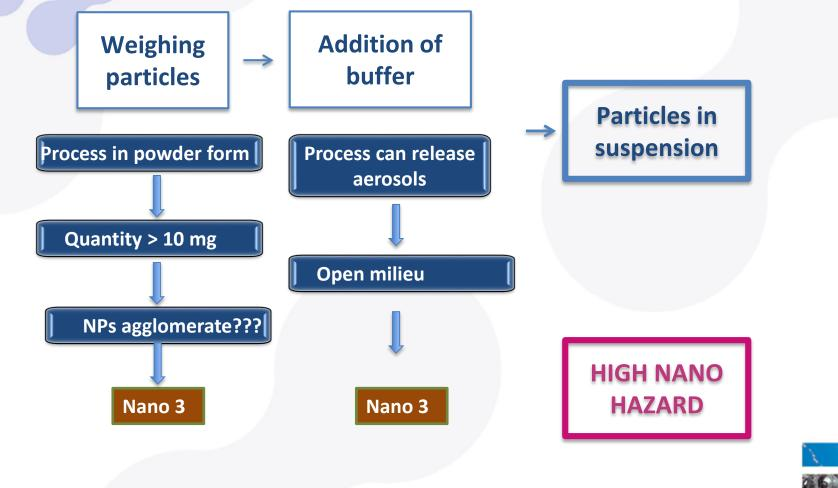


Martine Orosco, Jacques Simons, Corinne Schiltz

Third pilot research unit # Inserm

Toxicity of urban particulate matters

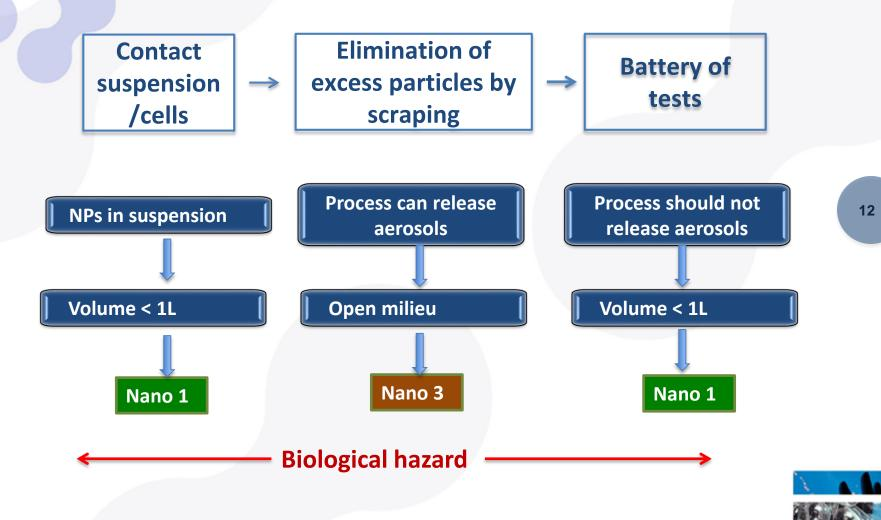
Obtention of manufactured nanoparticles (carbon black, titanium dioxide, standard reference particule matter) in suspension



Third pilot research unit # Inserm

Toxicity of urban particulate matters

Exposure of human bronchial epithelial cells to nanoparticles



Martine Orosco, Jacques Simons, Corinne Schiltz

Third pilot research unit # Inserm

Toxicity of urban particulate matters: conclusion

Dividing the process into separate steps also demonstrates that:

- It is possible to alternate different levels of nano hazards in a same process
- Another kind of hazard (biological for instance) may however exist all along the process

Both observations have to be considered in order to define and prioritize adequate safety measures

- for each step of the process
- for associated hazards



Nanosafe 2016

13



Conclusion 1

Decision tree by Groso et al.

- Well adapted to research laboratories to define a class of nano hazard for each step of a process
- But does not allow to identify the associated risks which are always present in biomedical research laboratories

Preventive measures, only established on nano hazards, are not necessarily the most adapted.



Nanosafe 2016



Conclusion 2

Our study

By dividing the process in successive steps we could identify associated risks occurring simultaneously or not

- We could therefore supply case-by-case and step-by-step recommendations and protective measures depending on:
 - location of the hazardous steps
 - identification of the associated risks
 - recognition of the nature of the nanomaterials
- Lack of consideration of only one of these endpoints may lead to inappropriate prevention.



15



Conclusion 3

Additional advantages

> It is easy to implement :

The method has been applied in several other laboratories with the help of our local and regional health and safety correspondents.

Researchers and technicians become actors of their prevention¹⁶

It allows to define prevention measures at targeted steps of the experimental process without useless over-protection.



Nanosafe 2016



THANK YOU FOR YOUR ATTENTION



17

Martine Orosco, Jacques Simons, Corinne Schiltz

Nanosafe 2016 📓